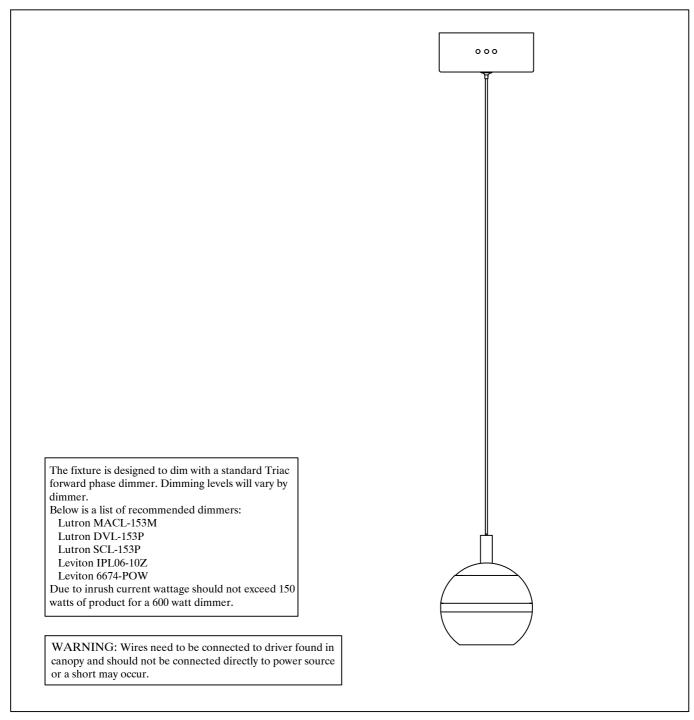


Contemporary Lighting™

PRODUCT NAME:Swank 1LT Pendant

ITEM NUMBER: E24591

Please consult your electrician for hanging fixture and wiring.

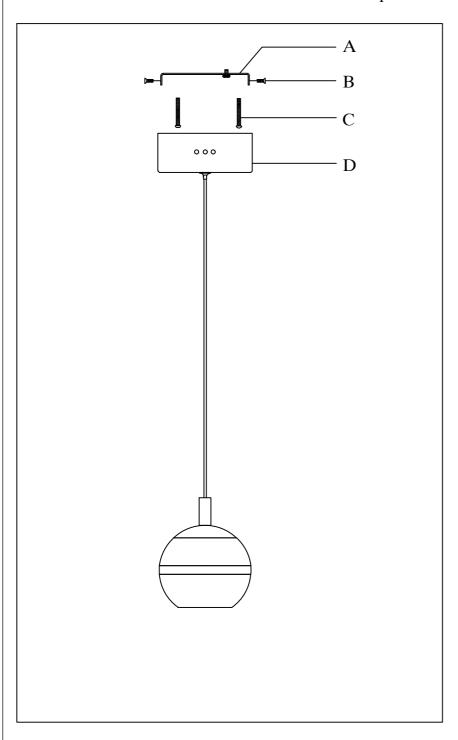


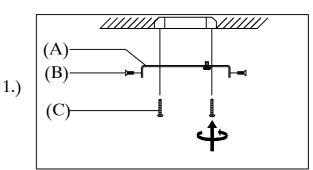
Bulbs (Included):1*LED*6W

IMPORTANT: Turn off the power at the main fuse or circuit breaker box before starting installation

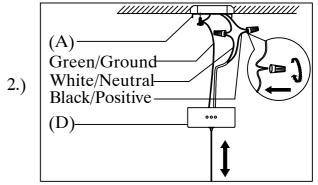


Locate all hardware & components before discarding packaging

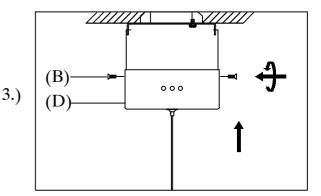




Step1:Remove mounting bracket from fixture and install to electrical box.



Step2: Adjust wire length to desired mounting height, and tighten strain relief screws to secure. Wire fixture to wires in outlet box. Green wire is for Ground.



Step3: Install fixture to bracket and Screws at the ends of the canopy to secure.

Cleaning & Care: Clean with soft cloth and a mild detergent. Do not use abrasive cleaner.